UNG Libraries 2016-2017

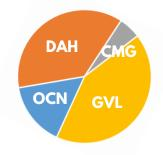


Reference & Instruction

272 48% research consultations



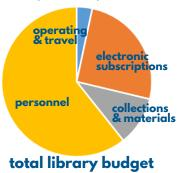
19,671 7% questions answered



8,001 attendees taught in 338 instruction sessions

Budget

\$3,366,585



\$83.31 per student for collections, materials, & subscriptions

Resources Used



25,221 total items circulated



~163,000 ebook uses 23%

1,208
items
borrowed



811 items loaned







MOST-USED DATABASES

Academic Search Complete
JSTOR · ProQuest Central
ScienceDirect · PsycARTICLES

Resources Offered

Library Spaces: A Typical Week







students at computer or laptop





~125,000 journals in 298 databases

NOIR





Campus Snapshots

Cumming

35 research consulted consultations 52%

Dahlonega

LTC as UNG Event Facility

1,013 meeting room reservations



staff hours for **UNG** events

including: UNG Foundation Board of Trustees Commencement Viewing - Faculty/Staff Assembly - FROG Check-Ins

Each Cumming librarian

answered **742** questions and

delivered 51 research/instruction sessions

to support Cumming's 18% enrollment growth and Blue Ridge's research/instruction needs





in a typical week

Dahlonega circulated most physical items and coordinated Blue Ridge circulation

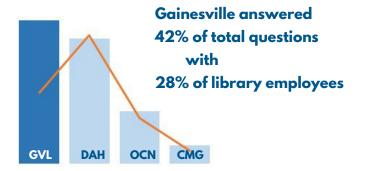
Reserves		DAH 7	73%	Other 27%
Media		7	2%	28%
Tech. Equipment		63% 379		6
Print Books	54%	46%		

264 staff hours spent on tech circulation



including Pet Therapy & Weeks of Welcome Orientation

Gainesville



Oconee







3,039 questions answered



33 instruction sessions taught per front-line librarian



Nearly **80%** of patrons used laptops and/or desktop computers in the library

If you need this document in another format, please email Library Electronic Services or call 706-867-2528.

In a Typical Week:





Busiest Time & Place

Noon to 1pm Computer